Using OneNote as a Laboratory Notebook

v2022-06

Jo Montgomery

babraham.bioinformatics@babraham.ac.uk







Laboratory Notebooks







What should we be doing?

- Expectations and responsibilities
 - Document what we are doing
 - Be able to find results
 - Timely/traceable/retrievable
 - Checked

• Legal responsibilities



Why OneNote?



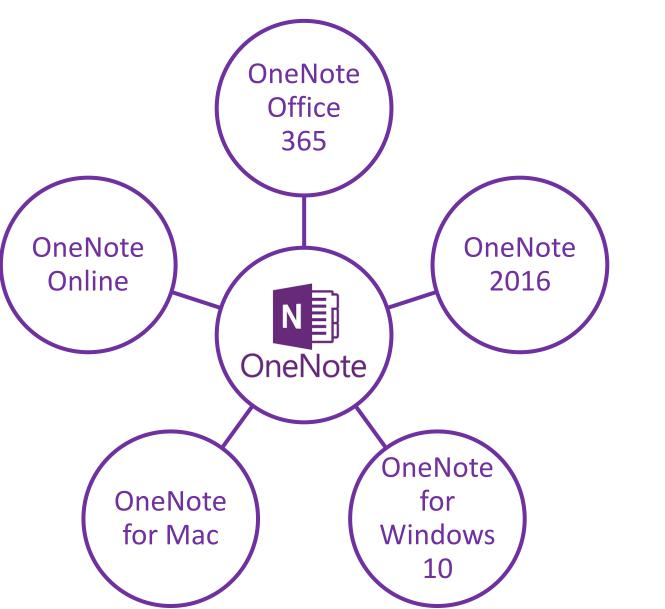
- Digital Notebook
- Gathers notes handwritten or typed drawings, screen clippings, images and audio content
- Notes can be shared





OneNote

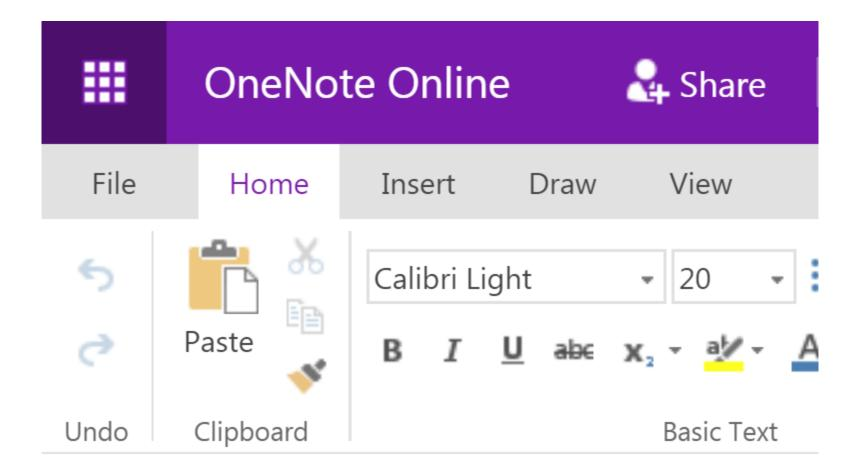






OneNote







Storing notebooks



- Where can we save OneNote notebooks?
 - -Local drives (OneNote 2016)
 - -Microsoft
 - OneDrive
 - SharePoint





Babanam SharePo	vint	Ð	ŝ	?	0
BROWSE PAGE ITEMS LIST		Q	SHARE	☆ FOLLOW	v [0]
S >	Electronic Lab Notebooks JM Search t	his site		•	Q
Home	From this site you can navigate to the subsite for your group to access your area for OneNote-based Electronic Lab	Notebooks.			
ML	If you are a Group Leader who requires that a new ELN site be set up for your group to store their Electronic Lab No computing@babraham.ac.uk with the email subje <mark>r</mark> t: New ELN site request a d a new site will be created for you ar				
	If a site has been set up for you, you will have been emeiled the UPL as your an access it by clicking your initials on	the left-hand	side of	this page.	
	The following guides have been configured to assist Group Leaders and Administrators in managing their ELN site.				
	Guides for Group Leaders and Administrators				
	Add Group Members Add Group Members Add other site administrators Add other site administrators Fi)		

Guides for Group Members



https://babraham.sharepoint.com/sites/ELN/SitePages/Home.aspx

or go to Office.com and search Sharepoint/ELN





Babraham Sh	arePoint	Ф @ ?
BROWSE PAGE		🖸 SHARE 🙀 FOLLO
s 🔉	Electronic Lab Notebooks JM	Search this site 👻 🖌
Lab Notebooks Group Documents Site contents	Welcome to your Electronic Notebook Repository Use this site to create, work on, and store notebooks. This site can become a collaborative repository for authoring documents and notebooks within your group, or just a central store for individual Electronic Lab Notebooks. A Group Documents library is also included in this site. By default, all group members have read access to any documents placed in this area. Group Leaders and Administrators have read/write access. For extra help and assistance with setting up and customising your site, click here to access the Guides .	Group Leader - Full Control to Site Do Montgomery Administrators - Write and Permission Access to all There are no people or groups to show in this view, or you do not have permissions to view the people or groups. Group Members - Individual Notebook Access Felix Krueger Simon Andrews Steven Wingett
	Lab Notebooks Mew	

Group Documents ⊕ New ↑ Upload ♂ Sync ♥ Share More ▼





	-0	
	Babraham	SharePoint
BROWS	E PAGE	
S	>	Electronic Lab Notebooks JM
	otebooks Documents	Welcome to your Electronic Notebook

Site contents

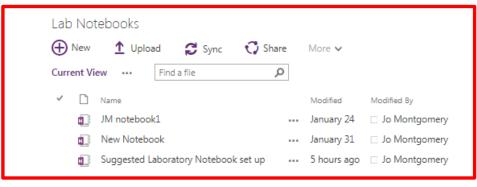


Repository

Use this site to create, work on, and store notebooks. This site can become a collaborative repository for authoring documents and notebooks within your group, or just a central store for individual Electronic Lab Notebooks.

A Group Documents library is also included in this site. By default, all group members have read access to any documents placed in this area. Group Leaders and Administrators have read/write access.

For extra help and assistance with setting up and customising your site, click here to access the Guides.

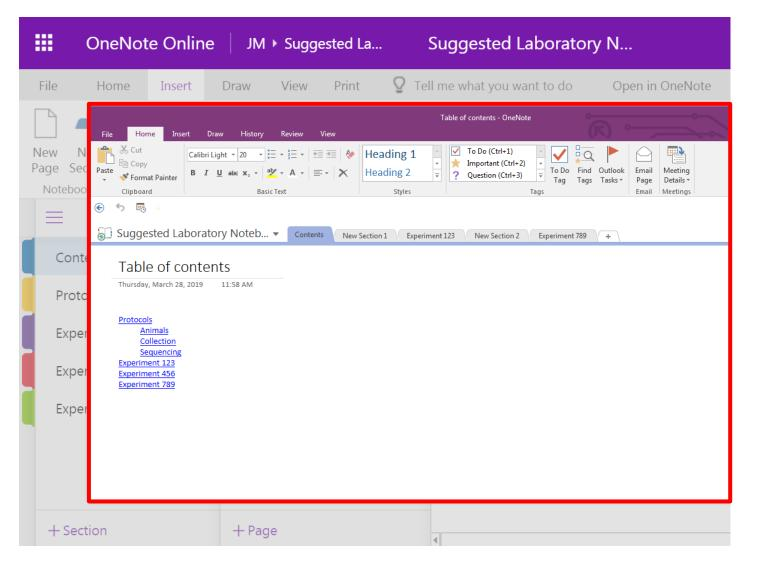




:	OneNo	te Online	ML 9	► Sugge	ested La		Sugg	jested I	Laborato	у N		
	File Home	Insert	Draw	View	Print	ō.	Tell me w	/hat you w	vant to do	Open i	n OneNote	è
	age Section Notebook Tab	ble Pictur oles P	Pictures		File File t Attachmer Files t up		Office Add-ins Add-ins	Link Links	Record Audio Recording	Ω Symbol Symbols	Emoji Emojis	Form
	Contents			e of conte					le of c			
	Protocols								ay, March 28	3,2019 13	1:58 AM	
	Experiment 123 Experiment 456								<u>Cois</u> Animals Collection Sequencing			
	Experiment 789	9						<u>Experi</u> Experi	ment 123 ment 456 ment 789			
	L Constant		L De su	_								













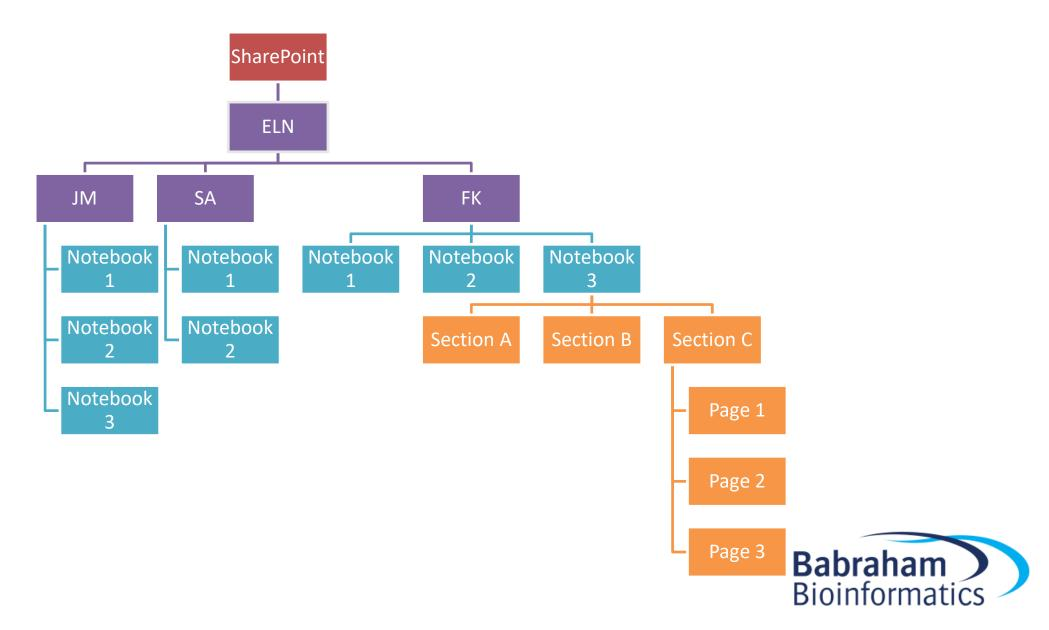
Storage and organisation





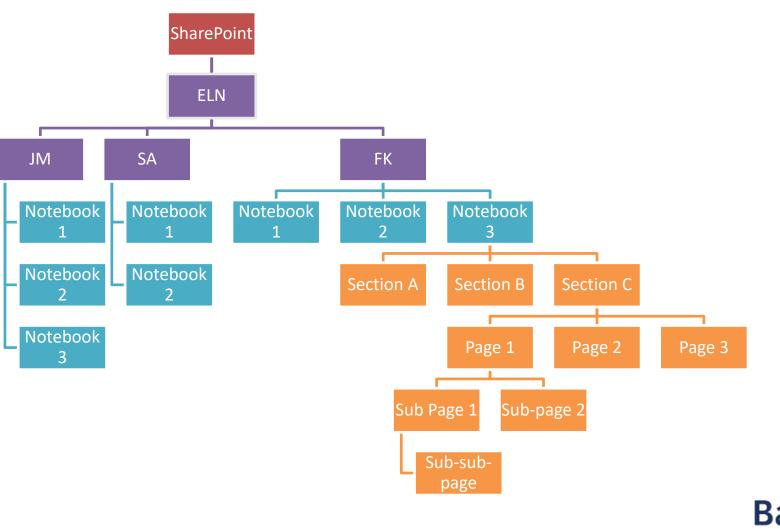


Storage and organisation





Storage and organisation





Exercise 1



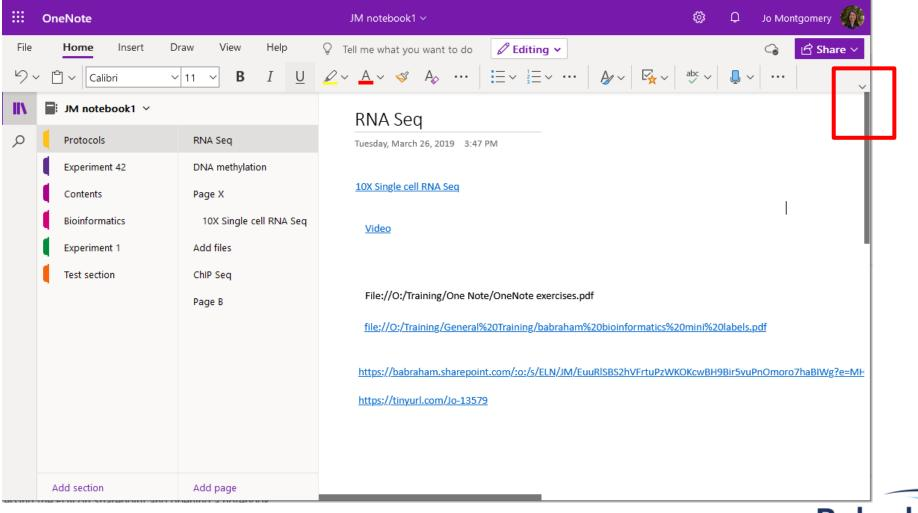
Accessing the Electronic Laboratory Notebook (ELN) area on Sharepoint

https://babraham.sharepoint.com/sites/ELN/SitePages/Home.aspx





Getting started







What is a Page?

"It's not a word document...

... It's a stream of consciousness..."

Simon Andrews, Head of Bioinformatics





What is a Page?

OneNote Online	JM + JM noteb	JM notebook1	🗋 🛛 🎝 Share 🛛 Jo Montgomery
File Home Insert	Draw View Print Q T	me what you want to do Open in OneNote Give Feedback to Microsoft	Saved
Paste Cut Paste Format Paint	B <i>I</i> U abc x ab/-	Image: Section of the section of t	
do Clipboard	Basic Text	Styles Tags Spelling Dictation Meetings	~
m ML	otebookl 🔎	Dogo D	
Section 1	Name this page	Page B	
New Section 1	Page B	29 January 2019 12:08 Bergraphs	Histograms
Test section	Page C	Lorem ipsum dolor sit amet, consectetur adipiscing elit. Suspendisse at maximus lacus, eu pretium turpis. Curabitur a felis id ex molestie rutrum. Mauris porta luctus yelit ac pulvinar. Praesent seu urna enim. Proin commodo sed sapien ac sagittis. Integer fermentum accumsan lectus, vel bibendum magna tincidunt ut. Mauris non erat scelerisque, molestie mi sed, maximus urna. Cras aliquam interdum lectus vitae consequat. Pellentesque porta gravida tempus. Pellentesque maximus, eros pretium portitor aliquam, diam sapien vestibulum gunc, a semper risus turpis vel ex. Proin sollicitudin, nunc sed bibendum tempus, nisi yelit interdum guam, ultricies posuere mauris nunc eget nunc. Fusce id rhoncus risus. Quisque ac metus sit amet leo mattig aravida eu in lacus. Donec urna mauris, congue ac egestas ut, volutpat guis orci. Aliquam erat volutpat ultrices sodales. Nulla facilisi. Maecenas fringilla facilisis purus vel posuere. Nullam dapibus tincidunt sem id porta. In imperdiet lacus ut dignissim pellentesque. Integer tempor purus justo, at cursus dolor ullamcorper ut. Sed eu finibus orci. Aenean sed sapien rutrum, sagittis ex eu, egestas purus. Phasellus malesuada. Donec eget dictum tortor, vel posuere turpis. Fusce vel facilisis enim. Aenean pretium est sed ultrices sollicitudin. Morbi non imperdiet libero, sit amet finibus magna. Nunc maximus accumsan rhoncus. Duis vitae lectus pretium, imperdiet dui locotris, pulvinar mi. Proin vel veli vulputate, sollicitudin metus aliquet, aliquet felis. Sed bibendum gaue arcu, in posuere felis vulputate vel. Curabitur cursus nec risus sed portitior.	Pie charts
		Biscuit Tea Coffee	2
		Simon Jammie Dodger Builders occasio	
			milk, 2 sugars
		Felix Lebkuchen various Cautio Jo any Weak, black, no milk	on: extremely fussy
		Laura Millionaire's shortbread milk milk	
		Protocol First we collected some water. Then we filtered the water. To make tea: Boil the water (only once – Jo is very fussy about using freshly drawn water and not re-boiling it. Simon thinks this is nonsense). Then apply hot water to tea of choice for required time. Add milk/milk alternative/sugar as required. To make coffee:	boxes about
+ Section	+ Page	See separate protocol <u>here</u> as there are many sources of coffee and machines with which to provide it in Bioinformatics.	



Add Sections and Pages

	OneNot	te Online	JM ⊁ JM no	Picture Tools		JM notebook1
File	Home	Insert	Draw View	Format	Print	Q Tell me what you war
5 ?	Paste	BIU	v ab∈ X₂ v av	·]≡ •]≡ • <u>A</u> • ∉		
Undo	Clipboard		Basic Text	t		Styles
≡		JM no	otebook1	۶	C	
Sec	tion 1		Name this pag	ge		Lorem ipsum dolor sit a
Ne	w Section 1		Page B			Curabitur a felis id ex n commodo sed sapien a Mauris non erat sceleri:
Tes	t section		Page C			Pellentesque porta gra vestibulum nunc, a sem interdum guam, ultricie
						Quisque ac metus sit ar guis orci. Aliquam erat purus vel posuere. Null Integer tempor purus ju sagittis ex eu, egestas p
+ Se	ection		+ Page		•	Donec eget dictum tort sollicitudin. Morbi non





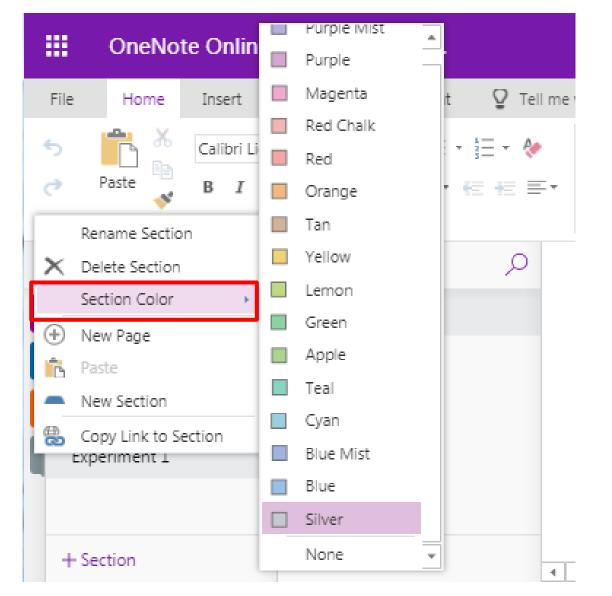
	OneNot	te Online	JM ► JM no	teb	JM notebo	ook1		
File	Home	Insert	Draw View	Print 🛛 🖞 Tell me	e what you want t	o do	Open in OneNo	ote
	Paste			- !≡ - !≡ - ∻ ▲ - @ @ ≡ -	Normal AaBbCc	Heading 1 AaBbCc	Heading 2 AaBbCc	-
Undo	Clipboard	JM no	Basic Tex otebook1	Section Name			×	
Se	ection 1		Hello World!	Enter a section nam	e:			
N	ew Section 1							
Te	est section				[OK	Cancel	cr
					bourbons	Jammie do	odgers Rich t	ea
+ 9	Section		+ Page	4				
								Bi



OneNo	te Online 🕴 JN	A → JM noteb		JM notebook1	
le Home	Insert Draw	View Print	♀ Tell me v	vhat you want to do	
Paste 💰	Calibri Light B I <u>U</u> abc	• 20 • ⋮≣ • ∰ x, • ∰ • <u>A</u> • ∈		Normal Hea AaBbCc Aal	
o Clipboard		Basic Text			
=	JM noteboo	k1	Q	Table of	
Section R	ename Section	of contents		Thursday, January	
New Se 🗙 🛛	elete Section	age			
Test sec	ection Color lew Page	Page		<u>Title</u> <u>Page2</u>	
Experin 💼 🦻	aste	b-sub page			
— N	lew Section				
e o	opy Link to Section			<u>Babraham Bioin</u>	
+ Section	+ Pa	age	4		











III OneNo	te Online JM)	JM noteb		JM notebook1	
File Home	Insert Draw	View Print	♀ Tell me	what you want to do	Open in OneNote
⁵ <mark>È</mark> Å ∂ ^{Paste} ∛	Calibri Light - B I U abc x,	20 - ☱ - 밝		Normal Heading 1 AaBbCc AaBbCc	Heading 2 AaBbCc
Undo Clipboard		Basic Text		Styles	
=	JM notebook1	-	2	RNA Seq	
Contents Protocols Bioinformatics Bioinformatics Experiment 1 Test section		ingle cell RNA Seq methylation		Tuesday, March 26, 2019	3:47 PM





Pages





Pages

File Home Insert Draw View Print Image: Calibri Light 20 Image: Calibri Light 1mage: Calibri Light 20 Image: Calibri Light 1mage: Calibri Light 20 Image: Calibri Light Image: Calibri Light 1mage: Calibri Light 20 Image: Calibri Light Image: Calibri Light 20 Image: Calibri Light Image: Cal	Normal Heading 1 Heading 2 Paste B I U abc x, · B I U abc x, · · Basic Text Styles Undo Clipboard Basic Text JM notebook1 / Contents RNA Seq Protocols 10X Single cell RNA Seq Bioinformatics DNA methylation ONA methylation 10X Single cell RNA Seq Normal Heading 1 Heading 2 AaBbCc AaBbCc AaBbCc AaBbCc AaBbCc AaBbCc AaBbCc AaBbCc AaBbCc Styles Image: Contents RNA Seq DNA methylation Intervent 1 Intervent 1 Image: Content 2 Image: Content 3 RNA Seq Image: Content 3 RNA Seq Image: Content 3 RNA Seq Image: Content 3 Image: Content 3 RNA Seq Image: Content 3 Image: Content 4 Image: Content 4 Image: Content 5 <tr< th=""><th>OneNote Onlin</th><th>ne JM → JM noteb</th><th>JM notebook1</th></tr<>	OneNote Onlin	ne JM → JM noteb	JM notebook1
Paste B I U abc X, * abc A Paste B I U abc X, * abc A Basic Text Styles Indo Clipboard Basic Text AaBbCc AaBbCc AaBbCc AaBbCc AaBbCc AaBbCc AaBbCc AaBbCc AaBbCc AaBbCc AaBbCc AaBbCc AaBbCc AaBbCc AaBbCc AaBbCc AaBbCc AaBbCc AaBbCc AaBbCc AaBbCc AaBbCc AaBbCc AaBbCc AaBbCc AaBbCc AaBbCc AaBbCc AaBbCc AaBbCc AaBbCc AaBbCc AaBbCc AaBbCc AaBbCc AaBbCc AaBbCc AaBbCc AaBbCc AaBbCc AaBbCc AaBbCc AaBbCc AaBbCc AaBbCc AaBbCc AaBbCc AaBbCc AaBbCc AaBbCc AaBbCc AaBbCc AaBbCc AaBbCc AaBbCc	Paste B I U allos X, * all * C A Basic Text Styles Undo Clipboard Basic Text AaBbCc AaBbCc AaBbCc <	File Home Insert	Draw View Print 🛛 Tell	me what you want to do Open in OneNote
JM notebook1 Contents RNA Seq Protocols 10X Single cell RNA Seq Bioinformatics DNA methylation 10X Single cell RNA Seq	Image: JM notebook1 Image: Simple cell RNA Seq Contents RNA Seq Protocols 10X Single cell RNA Seq Bioinformatics DNA methylation Protocols DNA methylation IOX Single cell RNA Seq IOX Single cell RNA Seq			AppbCa AppbCa
Contents RNA Seq Protocols 10X Single cell RNA Seq Bioinformatics DNA methylation Protocols DNA methylation ONA Single cell RNA Seq Protocols	Contents RNA Seq Protocols 10X Single cell RNA Seq Bioinformatics DNA methylation Protocols DNA methylation PioX Single cell RNA Seq NA Seq	Undo Clipboard	Basic Text	Styles
Protocols 10X Single cell RNA Seq Bioinformatics DNA methylation Experiment 1 010X Single cell RNA Seq	Protocols 10X Single cell RNA Seq Bioinformatics DNA methylation Experiment 1 010X Single cell RNA Seq			•
Experiment 1	Experiment 1	Bioinformatics	DNA methylation	Tuesday, March 20, 2019 - 3.47 PM
		+ Section	+ Page	





Add sub pages

OneNote Online	JM → JM noteb	JM notebook1	
File Home Insert	Draw View Print 🛛 Te	Il me what you want to do)pen in OneNote
S Calibri Paste B I ∐	- 11 - ⋮Ξ - ┆Ξ - & J abc x, - ⊉ - ▲ - <= +Ξ =	AppbCc	Heading 2 AaBbCc
Undo Clipboard	Basic Text	Styles	
≡ JM no	otebook1 🔎	DNA Soc	
Contents	RNA Seq	Tuesday, March 26, 2019	3:47 PM
Protocols	10X Single cell RNA Sec		
Bioinformatics	DNA methylation		
Experiment 1	🗙 Delet	e Page	
Test section		e/Copy	
	(+) New		
	 Make 	Subpage	
		ote subpage	
		Versions	
		Link to this Page	
	Oper	in new tab	
+ Section	+ Page	4	





Exercise 2

Opening a new OneNote (Online) notebook and setting it up





Exercise 2

File Home Insert Draw View Print 🖓 Tell me what you want to do Open in OneNote Give Feedback to Microsoft Saved
5 Image: Select Image: Select
■ JM notebook1 PNIA Soci
Protocols RNA Seq Tuesday, March 26, 2019 3:47 PM
Contents 10X Single cell RNA Seq Create a Notebook to
Bioinformatics DNA methylation
Experiment 1 ChIP Seq look like this –
Experiment 42 sections, colours, pages,
titles and levels of
organisation
+ Section + Page
Bic Bic



What can you do in OneNote?







What can you do in OneNote?

- Add text
- Make tables
- Insert images
- Insert/attach files
- Add links





Stuff you don't need

- Audio
- Translation tool
- Stickers
- Emojis 😳
- ...things you don't need in a laboratory notebook





How to add things

	OneNote							JM notebook1 ~									
File	Home Insert Draw View Help Q Tell me						e what you want to do 🛛 🖉 Editing 🗸										
	New Section	Table Tables	From File	From From Camera Online Pictures	Printout	lnsert File Attachment Files	Office Add-ins Add-ins	Insert Link Links	Audio Audio	Symbol Symbols	<u>+ −</u> × ∗ Math	Emoji Č	Forms Forms	Stickers Stickers	Meeting Details Meetings		
IIV		l notebo	ook1 ~					Page B 1									
Q	Pro	tocols		Page	Page A				Tuesday, March 26, 2019 12:29 PM								
	Experiment 42			Pag	Page B			"O:\Training\General Training\Attendance on courses\How to get here what to do where to s							stav.ndf'		
	Contents			Pa	Page B 1										8		
	Bio	oinformatics		Pa	Page B 2												
	Exp	Experiment 1		Pag	Page C												
	Tes	t section	ction														





Text

	OneNot	e Online	JM ► JM n	otebook1			JM notebook1					
File	Home	Insert	Draw View	Print 🧕 Tell	l me what you want t	o do	Open in OneNote Give Feedback to Microsoft					
SC ² Undo			Calibri B I U	• 11 • : aba x, • a⊻ • A Basic Text	∃・≟∃・ 終 , · ∉ Æ ≡・	Normal AaBbCc	Heading 1 AaBbCc	Heading 2 AaBbCc Styles	Heading 3 AaBbCc	Heading 4 AaBbCc	Ŧ	
=		JM no	tebook1	Q	Nowr	200						
Pro	tocols		Text page		New page Wednesday, March 27, 2019 9:25 AM							
Cor	ntents		New page									
Bioi	informatics				Click anyw	here on the	page to start t	yping.				
Exp	eriment 1				I							
Tes	t section											
Exp	eriment 42											





Tables

		OneNot	te Online	JM → JM n	otebook1		JM no					ebook1		
	File	Home	Insert	Draw View	Print 🛛 🖞 Tell	Open in OneNote Give Feedback to Microsoft								
	5 c²	Paste	iut iopy iormat Painter	Calibri Light B I U	- 20 - ₩	Normal AaBbCc	Heading 1 AaBbCc	Heading 2 AaBbCc	Heading 3 AaBbCc	Heading 4 AaBbCc	Ŧ			
U	ndo	Clip	board		Basic Text				Styles					
	Prot	tocols	JM not	tebook1 Text page	Q	Text page Tuesday, March 26, 2019 3:08 PM								
		tents nformatics		New page		Click anyw	vhere on the	page to start t	yping.					
	Expe	eriment 1			Name	Biscuit o	hoice							
1	Test	section	section			Simon	Jammie dodger Ginger nut							
ſ	Experiment 42					ol								
						Anne	Chocolate							





Images

- File
- Web search
- Clipboard
 - copy & paste
 - screen grab/clip





Images

OneNote	а л	∕l ► JM notebo	ok1						JN	1 not	ebook	c1 -	Saved		
File Home	Inser	t Draw	View	Help		Ope	n in ap	р	Õ	Tell m	e what	you w	vant to do)	
Ⅲ Table 〜	File \sim	Picture 🗸	~ ©	link	l _o	Audio	Ω	Symb	ol ~	+ - × ÷	Math	٢	Emoji ~	0	Office Ad
=	JM	From File	2		Q		Pag	0 X							
Protocols		🖸 From Ca	mera						tombo	vr 10 0	019 2:				
Experiment 42		From On	line	NA Seq			mursu	ay, sep	tembe	:1 12, 2	019 2.	55 F IVI			
Contents		DNA meth	ylation												
Bioinformatics		Page X													
Experiment 1		ChIP Seq													
Test section		Page B													
							Text	box							
															0
													ww.bbc.co mmes/		





Images







H+ Shift + 4





Exercise 3

Adding text, tables, formatting and images





Exercise 3

Page B

29 January 2019 12:08

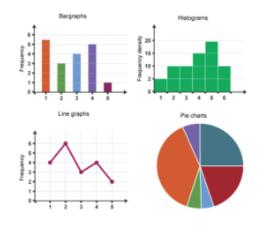
Lorem ipsum dolor sit amet, consectetur adipiscing elit. Suspendisse at maximus lacus, eu pretium turpis.

Curabitur a felis id ex molestis rutrum. Mauris porta luctus xelit ac pulvinar. Praesent eu uma enim. Proin commodo sed sapien ac sagittis. Integer fermentum accumsan lectus, vel bibendum magna tincidunt ut. Mauris non erat scelerisque, molestie mi sed, maximus uma. Cras aliguam interdum lectus vitae conseguat.

Pellentesque porta gravida tempus. Pellentesque maximus, eros pretium portitior aliquam, diam sapien vestibulum nung, a semper risus turpis vel ex. Proin sollicitudin, nung sed bibendum tempus, nisi velit interdum quam, ultricies posuere mauris nung eget nung. Fusce id rhongus risus.

Quisque ac metus sit amet leo mattis gravida eu in lacus. Dones uma mauris, congue ac egestas ut, volutpat quis orsi. Aliquam erat volutpat. Dones volutpat ultrices sodales. Nulla facilisi. Maecenas fringilla facilisis purus vel posuere. Nullam dapitous fincidunt sem id porta. In imperiet lacus ut discinssim pellentesous Integer tempor purus justo, at cursus dolor ullamcorper ut. Sed eu finibus orci. Aenean sed sapien rutrum sagittis ex eu, egestas purus. Phasellus malezuada nibh id arcu feugiat malesuada.

Donec eset dictum tortor, vel posuere turpis. Fusce vel facilisis enim. Aenean pretium est sed ultrices sollicitudin. Morbi non imperdiet libero, sit amet finibus magna. Etiam nulla magna, thencus at lacus vel, vulputate speatas justo. Duis vestibulum venenatis vellt bibendum facilisis. Vestibulum id hendrerit risus. Relientesaus mi est triatigue at sem id, commodo venenatis magna. Nunc maximus accumaen thencus. Duis vitae lestus pretium, imperdiet dui lobortis, pulvinar mi. Proin vel velit vulputate, sollicitudin metus aliguest. aliguet felis. Sed bibendum guam arcu, in posuere felis vulputate vel. Curabitur cursus nec risus sed portitior. Pellentesque sollicitudin mollis mauris ac jaculis.



I can move text boxes about

Simon	Jammie Dodger	Builders	occasionally
Anne		occasionally	Froth milk, 2 sugars
Felix	Lebkuchen	various	Caution: extremely fussy
Jo	any	Weak, black, no milk	
Laura	Millionaire's shortbread	milk	milk

Protocol

First we collected some water. Then we filtered the water.

To make tea:

Boil the water (only once – Jo is very fussy about using freshly drawn water and not re-boiling it. Simon thinks this is nonsense).

Then apply hot water to tea of choice for required time. Add milk/milk alternative/sugar as required.

To make coffee:

See separate protocol <u>here</u> as there are many sources of coffee and machines with which to provide it in Bioinformatics.





Add files and links

- File
 - Attachment
 - File printout
- Link
 - Point elsewhere





Insert a File

OneNote JM	Suggested Laboratory Notebook	ok set Suggested Laboratory Note
File Home Insert	Draw View Help	Open in app 💡 Tell me what you want to do
🔠 Table 🗸 🕕 File 🗸	🔂 Picture 🗸 👁 Link 🕠	Audio \bigcap Symbol $\checkmark \frac{+ -}{\times +}$ Math \bigcirc Emoji \checkmark
Ŭ	s Attachment et up $\begin{tabular}{lllllllllllllllllllllllllllllllllll$	Notes on Data Thursday, March 28, 2019 10:09 AM
Protocols GreZip4 GreZip5	Imaging data Flow data	You can: • Attach a file or file printout – OK for sm If you amend the original file, it doesn't upda paper notebook.
Experiment 123 Experiment 456 - Data		 You can add a link to a file - but if this fi With bigger datasets such as sequencin
Experiment 789		 have their own storage and archiving sy Or Just reference where in Sierra in the Create a non-dynamic link referencing a "O:\Training\One Note\test PDF.pdf" Use screen shots to document what you





Insert a File

8	OneNote Online	JM + JM notebook1	JM notebook1
Fi	ile Home Insert	Draw View Print 🖞 Tell me what you want to do Open in OneNote Give Fe	edback to Microsoft
P	ge Section v Notebook Tables Pic	e Online Picture: Printout Attachment Add-ins	ickers tickers
	Protocols	New page	
		Text page Wednesday, March 27, 2019 9:25 AM	
	Contents Bioinformatics	New page Insert File Printout	×
	Experiment 1	Select a Word or PDF Document.	
ì	Test section	Choose File No file chosen	
1	Experiment 42	Insert Ca	ancel





	One	Note C	nline	JM)	JM no	tebook1							JM r	otebook1
File	Home	e Ins	sert	Draw	View	Print (2 Tell me	what you w	ant to do	Ope	n in OneN	lote Giv	e Feedback	to Microsoft
New Page S		Table Tables		Online Pictures tures	File Printou	File t Attachment Files	Office Add-ins Add-ins	Link Links	Record Audio Recording	Ω Symbol	Emoji Emojis	F F Forms	Stickers Stickers	
=			JM no	tebook1			9	Nov						
Pro	tocols			Text p	bage				v page sday, March		9:25 AM			
Cor	ntents			New	page		Г	Link					>	
Bioi	informat	tics												
Exp	eriment	1						Display te	xt:					
Tes	t section	1						Address:						
Exp	eriment	42												
											Ins	ert	Cancel	

_______Bioinformatics



• Link to files stored elsewhere

- Large datasets
- Obligations regarding finding data





• Link to files stored elsewhere

- Direct link doesn't work tries to make the file path a URL
- 2 options





- 1. Give file location
 - **Shift + Right Click** on file in finder > *copy as path*
 - (mac: control and click on file, then press option and select copy as pathname)
 - Paste text into OneNote as a record of where the file is stored
 - Make sure the file location doesn't change





Babraham_Co Babraham_Co Visitor Templ Visitor Templ Course I Course I Course I Scratch_ Scratch_ Setting u GraphPa One Not	Courses_Outline Courses_Technical_Requirem Courses_Technical_Requirem olate International (Simon) olate International (Anne) Open Edit New Print Open as Read-Only Print Open in Protected View	Date modified 17/04/2018 15:52 25/01/2018 09:46 25/01/2018 09:46 01/12/2017 12:44 01/12/2017 12:44	Type Microsoft Word D Microsoft Word D Adobe Acrobat D Microsoft Excel W Microsoft Excel W Microsoft Word D Microsoft Word D Microsoft Word D Microsoft Word D Microsoft Word D Microsoft Word D File folder	Size 1,228 KB 62 KB 467 KB 13 KB 13 KB 13 KB 62 KB 60 KB 254 KB 379 KB 389 KB	
Babraham_Co Babraham_Co Visitor Templ Visitor Templ Course I Course I Course I Scratch_ Scratch_ Setting u GraphPa One Not	Courses_Technical_Requirem Courses_Technical_Requirem olate International (Simon) olate International (Anne) Define Edit New Print Open as Read-Only Print	25/01/2018 09:46 25/01/2018 09:46 01/12/2017 12:44 01/12/2017 12:44	Microsoft Word D Adobe Acrobat D Microsoft Excel W Microsoft Excel W Microsoft Word D Microsoft Word D Microsoft Word D Microsoft Word D Microsoft Word D	62 KB 467 KB 13 KB 13 KB 43 KB 62 KB 60 KB 254 KB 379 KB	
Babraham_Co Babraham_Co Visitor Templ Visitor Templ Course I Course I Course I Scratch_ Scratch_ Setting u GraphPa One Not	Courses_Technical_Requirem Courses_Technical_Requirem olate International (Simon) olate International (Anne) Define Edit New Print Open as Read-Only Print	25/01/2018 09:46 25/01/2018 09:46 01/12/2017 12:44 01/12/2017 12:44	Microsoft Word D Adobe Acrobat D Microsoft Excel W Microsoft Excel W Microsoft Word D Microsoft Word D Microsoft Word D Microsoft Word D Microsoft Word D	62 KB 467 KB 13 KB 13 KB 43 KB 62 KB 60 KB 254 KB 379 KB	
Babraham_Co Visitor Templ Visitor Templ Course I Course I Scratch_ Scratch_ GraphPa One Not	Courses_Technical_Requirem olate International (Simon) olate International (Anne) Open Edit New Print Open as Read-Only Print	25/01/2018 09:46 01/12/2017 12:44 01/12/2017 12:44	Microsoft Excel W Microsoft Excel W Microsoft Word D Microsoft Word D Microsoft Word D Microsoft Word D Microsoft Word D	13 KB 13 KB 43 KB 62 KB 60 KB 254 KB 379 KB	
Visitor Templ Visitor Templ Course I Course I Scratch Setting u GraphPa One Not	olate International (Simon) olate International (Anne) Open Edit New Print Open as Read-Only Print	01/12/2017 12:44	Microsoft Excel W Microsoft Word D Microsoft Word D Microsoft Word D Microsoft Word D Microsoft Word D Microsoft Word D	13 KB 43 KB 62 KB 60 KB 254 KB 379 KB	
Visitor Templ Course I Course I Course I Course I Scratch Scratch Setting I GraphPa One Not	Open Edit New Print Open as Read-Only Print		Microsoft Word D Microsoft Word D Microsoft Word D Microsoft Word D Microsoft Word D	43 KB 62 KB 60 KB 254 KB 379 KB	
Course I Course I Scratch_ molbio_ Setting u GraphPa One Not	Open Edit New Print Open as Read-Only Print	16 (1) (1017-11-17	Microsoft Word D Microsoft Word D Microsoft Word D Microsoft Word D Microsoft Word D	62 KB 60 KB 254 KB 379 KB	
Course F Course	Edit New Print Open as Read-Only Print		Microsoft Word D Microsoft Word D Microsoft Word D Microsoft Word D	60 KB 254 KB 379 KB	
 molbio_ molbio_ setting ι GraphPa One Not 	New Print Open as Read-Only Print		Microsoft Word D Microsoft Word D Microsoft Word D	254 KB 379 KB	
🖬 molbio_ 🖬 Setting u 🍌 GraphPa 🍌 One Not	Print Open as Read-Only Print		Microsoft Word D Microsoft Word D	379 KB	
🖶 Setting ı 퉬 GraphPa 🎩 One Not	Open as Read-Only Print		Microsoft Word D		
)) GraphPa)) One Not	Print			389 KB	
🚺 One Not			File folder		
	Open in Protected View				
	and the second		File folder		
📕 ggplot 📓	Edit with Notepad++		File folder		
Sample	Open with	•	File folder		
V	Scan for threats				
a title pinder Virk	Copy as path		ags: Add a tag		
	Scan with Malwarebytes Ant	i-Malware			
	Always available offline				
	Restore previous versions				
	Send to				
	Cut				
	Сору				
	Create shortcut				
	Delete				
	a title inder Virk	Scan for threats a title inder Virk Copy as path Scan with Malwarebytes Ant Always available offline Restore previous versions Send to Cut Copy Create shortcut	 Scan for threats a title Copy as path Scan with Malwarebytes Anti-Malware Always available offline Restore previous versions Send to Cut Copy Create shortcut Delete 	a title Copy as path ags: Add a tag Scan with Malwarebytes Anti-Malware Always available offline Restore previous versions Send to Cut Copy Create shortcut Delete	a title inder Virk Copy as path Scan with Malwarebytes Anti-Malware Always available offline Restore previous versions Send to Cut Cut Copy Create shortcut Delete





	Onel	Note C	nline	JM	JM no	tebook1								JM r	notebook1
Fil	e Hom	e In	sert	Draw	View	Print	₽ Te	ll me w	hat you w	ant to do	Op	pen in Onel	Vote Gi	ive Feedback	to Microsoft
-	New e Section	Table Tables		• Online Pictures	File Printou	File t Attachme Files	nt Ad) office Id-ins Id-ins	Link Links	Record Audio Recording	Ω Symbol	*	Forms Forms	Stickers Stickers	
3	=		JM no	tebook1			Q		No						
	Protocols			Text p	oage					N page esday, March		9:25 AM	[
	Contents			New	page					,,	,				
	Bioinformat	tics							"O·\T	aining\trair	-in <i>a</i> -au	reo chockli	et de ev"		
	Experiment	1							0.\11	aining \urair	ning cou	rse checkii	SL.OOCX		
	Test section	n													
	Experiment	: 42													





2. Turn the path into a URL

- Remove 'http' and type 'file://' at the start, remove all backslashes (\) and replace with forward slashes (/)
- Remove spaces and replace with %20
- Not a dynamic link
- Copy this link into browser and it should go to file location





	OneNot	e Online	JM •	JM no	tebook1								JM	notebook1
File	Home	Insert	Draw	View	Print	♀ Te	ll me w	hat you w	ant to do		Open in One	Note	Give Feedbac	k to Microsoft
_	New Tab Section + ebook Tab		e Online Pictures	File Printou	File t Attachme Files	ent Ad) Iffice Id-ins Id-ins	Link Links	Record Audio Recording	Symb Symb	*			
=		JM no	otebook1			Q		Nov	N 0 2 0 0					
F	rotocols		Text p	bage					N page esday, March		19 9:25 AI	VI		
	Contents		New p	page										
E	lioinformatics						l I	"O·\Tr	aining\trair	ning co	urse check	list doc	~"	
E	xperiment 1							0.(11	anning (tran	inig co	uise check	iist.uot.	^	
Т	est section													
E	xperiment 42													

"O:\Training\One Note\OneNote ELN key facts.docx"

file://O:/Training/One%20Note/OneNote%20ELN%20key%20facts.docx





Exercise 4

Adding files and links

http://www.bioinformatics.babraham.ac.uk/training.html#onenote

OneNote Course Data files (zip)





Other useful stuff

- Draw
- To Do list
- Quick note





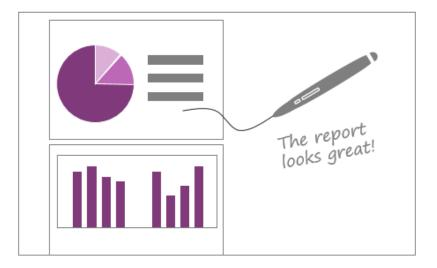
Draw

III OneNote JM	Suggested Laboratory Notebo	ook set Suggested Laboratory Note
File Home Insert	Draw View Help	Open in app Q Tell me what you want to do
$\mathbb{P}_{\mathrm{I}} \square \mathbb{Q} \gg \mathbb{D}$		$\overline{\mathfrak{V}}$ \checkmark $\frac{\pm}{\times}$ Math
\equiv Suggested Labora	tory Notebook set up 🖉 🔎	Embryo collections
Contents	Embryo collections	Wednesday, April 3, 2019 12:04 PM
Project outline	Sub project 1	
Protocols	Day 1	
GreZip4	Day 2	
GreZip5	Additional experiment	
Experiment 123	Sub project 2	
Experiment 456 - Data	Sub project 3	
Experiment 789		





Write notes on slides



Write notes on slides

- ▶ Send PowerPoint or Word docs to OneNote
- ▶ Annotate with a stylus on your tablet
- Highlight and finger-paint



in your taskbar

f + N on your keyboard





Annotate images

iiii Home Iset Drw View Prit P tell me what you want to do Open in OneNote Give Feedback to Microsoft Type Marquee Braser Protocols Protocols Page B Bioinformatics Page B 1 Experiment 1 Page C Speriment 42 Page C Page	Image: Select Selec	OneNote Online	JM + JM notebook1	JM notebook1
Select Green Color state Tools Tools State Image: Color State Protocols Page A Contents Page B Bioinformatics Page B 1 Experiment 1 Page B 2 Test section Page C Experiment 42 Page C	Select Green Color syle Image: Color Syle Image: Color Syle Protocols Page A Contents Page B Bioinformatics Page B 1 Experiment 1 Page B 2 Test section Page C Experiment 42 Page B 2	AT		
Protocols Page A Contents Page B Bioinformatics Page B 1 Experiment 1 Page B 2 Test section Page C Experiment 42 Page C	Protocols Page A Contents Page B Bioinformatics Page B 1 Experiment 1 Page B 2 Test section Page C Experiment 42 Page C	Select		Green Color
Protocols Page A Contents Page B Bioinformatics Page B 1 Experiment 1 Page B 2 Test section Page C Experiment 42 Page C	Protocols Page A Contents Page B Bioinformatics Page B1 Experiment 1 Page B2 Test section Page C Experiment 42 Page C	IM no	tebook1 🔎	Page B 2
Bioinformatics Page B 1 Experiment 1 Page B 2 Test section Page C Experiment 42 Page C	Bioinformatics Page B 1 Experiment 1 Page B 2 Test section Page C Experiment 42 Page C			
Test section Experiment 42	Test section Experiment 42 Page C	Bioinformatics	Page B 1	
Experiment 42	Experiment 42	Experiment 1	Page B 2	Ht I
	M 1 2 3 4 5 6 M		Page C	





Annotate images

OneNote Online	JM → JM notebook1		JM notebook1
File Home Insert	Draw View Print 🖓	Tell me what you want to do	Open in OneNote Give Feedback to Microsoft
by AT Marquee Eraser do Tools	Pen Highlighter Black Blue	e Dark Red Ink Green Color + Color Style	
≡ JM no	otebook1	Daga D 2	
Protocols	Page A	Page B 2 29 January 2019 12:08	
Contents	Page B	A DESCRIPTION OF THE OWNER OF THE	- J Editor Address Constant Constant Automatic
Bioinformatics	Page B 1	Type text to add, move text block o	then Type again
Experiment 1	Page B 2	image and resize	
Test section	Page C		-
Experiment 42			
		_	
		-	
		_	
		2 10-1	
		the second s	



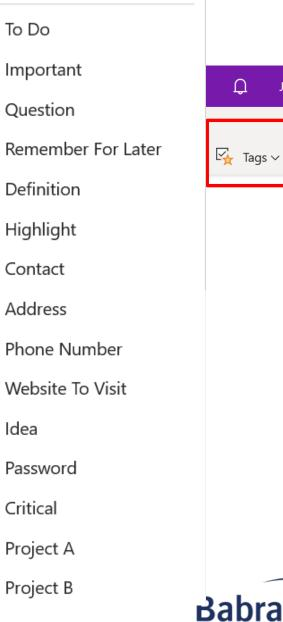
To Do list

 \leq

✓

Remove Tag

OneNote JM	JM notebook1	JM notebook1 - Saved	×	Im
File Home Insert	Draw View Help	Open in app 💡 Tell me what you want	?	Qı
ら、し、Calibri		$\underline{U} \underline{\swarrow} \sim \underline{A} \sim \ll A_{\Diamond} \cdots := \sim$	A _A	Re
∃ JM no	tebook1 $ ho$		A _A	De
Protocols	RNA Seq		1	Hig
Experiment 42	10X Single cell RNA Seq		≗ ≡	Co
Contents	DNA methylation		\bigcirc	Ad
Bioinformatics	Page X	0	6	Ph
Experiment 1	Add files			
Test section	ChIP Seq			We
	Page B			Ide
			0	Pa
			1	Cri
				Pro
			_	



Û







Table of Contents

- Create a Table of Contents with Links
- 2016: Insert > Link > My Notebook
 and navigate through the Sections/pages
 to add
- OneNote 2016, 10 and mac [[pagetitleofexistingpage]]
- OneNote Online copy URL for notebook/section/page and add this as a link





Table of Contents

OneNote Online	JM ► JM notebook1	JM notebook1
File Home Insert	Draw View Print 🖞 Tell me w	hat you want to do Open in OneNote Give Feedback to Microsoft
Page Section 👻	e Online Pictures tures File File File File File File File File	Link Record Audio Symbol Emoji Corms Stickers
≡ JM no	otebook1 🔎	RNA Seq
Protocols	RNA Seq	Tuesday, March 26, 2019 3:47 PM
Contents	10X Single cell RNA Seq	
Bioinformatics	DNA methylation	10X Single cell RNA Seq
Experiment 1	ChIP Seq	Link X
Test section		
Experiment 42		Display text: DNA methylation
		Address:
		https://babraham.sharepoint.com/sites/ELN/JM/_layouts/15/Wopi
		Insert Cancel





Page backgrounds and lines

🗯 OneNote	File Edit	View Insert	Format Notebooks To
●●●	C → = Draw Vi	iew Class N	lotebook
Navigation New Panes Window			Image: Come of the second
			 View > Paper Style
			 View > Paper color





Other hints and tips

Maths functions

OneNote 10

Ω	Symb	ol + - M	aths	~		
Ma	ths				×	
Get	starte	ed with Mat	ths			
1.	-	Write your or type it t	-			
2.	Ģ	Select you	ir equa	ation		
3.	+ - × ÷	Tap the M	Tap the Maths button			
	Qui	ck Start Exa	ample	25		
	Solv	ve for x, y	$\begin{cases} x \\ x \end{cases}$	x + y = 3 $x - y = 1$	B	
	Plot	in 2D		$+5x + \frac{1}{x^2 + 1}$		
	Rou	nd		5.65		





Search Text

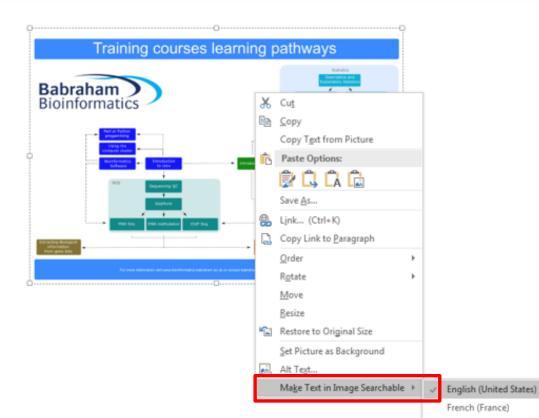
\leftarrow	\rightarrow		OneNote for Windows 10	Jo Montgomery — 🗆 🗙
Home	e Insert Draw View	v Help Class Noteboo	k	ි 🔽 🖓 🗘 🖻 Share 🖉 …
5	Calibri Light	20 B I <u>U</u>		 ✓ ✓ ✓ ✓ ✓ ✓ ✓ ✓ ✓
II\	📑 JM notebook1 🗸	, , , , , , , , , , , , , , , , , , ,	RNA Seq	
Q	Protocols	RNA Seq	Tuesday, March 26, 2019 3:47 PM	
<u>, c</u>	Experiment 42	test		
\bigcirc	Contents	DNA methylation	10X Single cell RNA Seg	
	Bioinformatics	∽ Page X	Video	
	Experiment 1	10X Single cell RNA S		
	Test section	Add files		
		ChIP Seq	File://O:/Training/One Note/OneNote exercises.pdf	
		Page B	file://O:/Training/General%20Training/babraham%20bioin	formatics%20mini%20labels.pdf
			https://babraham.sharepoint.com/:o:/s/ELN/JM/EuuRISBS2	h//ErtuBt/M//OV/cu/PLIQDirEu//PaOmara7haDIM/c?a=MLIaEIr
				INFITUPZWKOKCWBH3BIISVUPIIOIII010711aBiwg:e=winesii
			https://tinyurl.com/Jo-13579	
	+ Add section	+ Add page		
				De





Search Text in an Image

Paste * Format Painter B I U alse x, * a A * = * X Heading 2 ? Question (Ctrl+3) * To Do Find Out Tag Tags Tag
Clipboard Basic Text Styles Tags







References

- OneNote is not a reference management system
- You can link to a reference management system such as Reference Manager or EndNote if you must





Exercise 5

Other useful tools





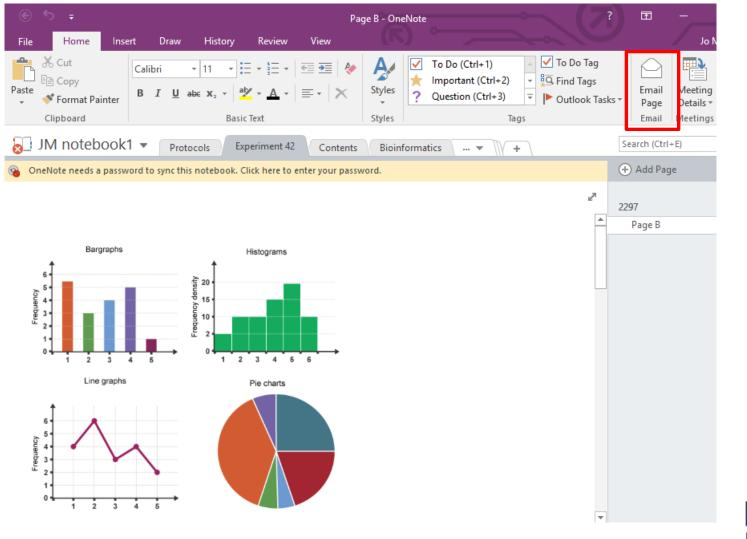
Sharing OneNote notebooks

- Sharepoint ELN
- OneDrive
- Other locations





Sharing a page - OneNote 2016







Sharing a page - OneNote 2016

		Page B - Message (HTML)	
File Message	Insert Options Format Text	Review Q Tell me what you want to do	
Paste Clipboard		Image: Second state of the second s	P Follow Up ▼ I High Importance ↓ Low Importance Tags ⊊ Add-ins ▲
From + Send	Jo.Montgomery@babraham.ac.uk		
Cc Subject	Page B		
Attached	Test Excel file for OneNote con 9 KB	rrse.xlsx • Example protocol document.docx •	T
Curabitur a felis id ex commodo sed sapien Mauris non erat scele Pellentesque porta gi vestibulum nunc, a se interdum quam, ultric Quisque ac metus sit i quis orci. Aliquam era purus vel posuere. Nu Integer tempor purus sagittis ex eu, egestas Donec eget dictum to sollicitudin. Morbi nor vulputate egestas just Pellentesque mi est, t vitae lectus pretium, i aliquet felis. Sed biber	molestie rutrum. Mauris porta luctu ac sagittis. Integer fermentum accur risque, molestie mi sed, maximus ur ravida tempus. Pellentesque maximu mper risus turpis vel ex. Proin sollici ies posuere mauris nunc eget nunc. amet leo mattis gravida eu in lacus. I t volutpat. Donec volutpat ultrices se llam dapibus tincidunt sem id porta. justo, at cursus dolor ullamcorper ur purus. Phasellus malesuada nibh id rtor, vel posuere turpis. Fusce vel fao n imperdiet libero, sit amet finibus m o. Duis vestibulum venenatis velit bi ristique at sem id, commodo venena mperdiet dui lobortis, pulvinar mi. P	Donec urna mauris, congue ac egestas ut, volutpat odales. Nulla facilisi. Maecenas fringilla facilisis In imperdiet lacus ut dignissim pellentesque. t. Sed eu finibus orci. Aenean sed sapien rutrum,	Bargraphs





Sharing a page - OneNote 10

←	\rightarrow		OneNote for Windows 10	Jo Montgomery — 🗆 🗙
Hom 9	e Insert Draw View			G D Q Q ¹ 🖒 Share 🗸 … To: Name, group or email
// (-) (-)	 JM notebook1 ~ Protocols Experiment 42 Contents 	↓ RNA Seq test DNA methylation	10X Single cell RNA Seg Tuesday, March 26, 2019 3:48 PM	Message
	Bioinformatics Experiment 1 Test section	 Page X 10X Single cell RNA Add files ChIP Seq 		Copy link People you specify can edit >
		Page B		Shared with: Shared with: Image: Compare the state of the state of
	+ Add section	+ Add page		





Sharing OneNote notebooks

OneNote	e Online JM ► JM noteb	JM notebook1	Share ×
File Home		Fell me what you want to do	Link settings
S Paste → Paste ↓ Modo Clipboard	Calibri Light - 20 - ⋮ = - ⅓ = - ℓ B I ∐ abc x, - ⊉ - A - € +≡ Basic Text	More Tag Spe Styles + Tags Spe Styles + Tags Spe Styles + Styles + Styles + Tags Spe Spe Styles Tags Spe	Who would you like this link to work for? Learn more
Protocols	JM notebook1 C	Page B	People in BABRAHAM with the Ink People with existing access
Contents Bioinformatics	Page B Page B 1	Lorem ipsum dolor	Specific people
Experiment 1 Test section Experiment 42	Page B 2 Page C	Curabitur a felis id commodo sed sapie Mauris non erat sce Pellentesque porta vestibulum nunc, a interdum quam, ult	 Allow editing
		Quisque ac metus s quis orci. Aliquam e purus vel posuere. Integer tempor pur	Apply Cancel as purus. Phasellus malesuada nibh id arcu feugiat malesuad
+ Section	+ Page		tortor, vel posuere turpis. Fusce vel facilisis enim. Aenean pr non imperdiet libero, sit amet finibus magna. Etiam nulla mag >

Bioinformatics

Versions

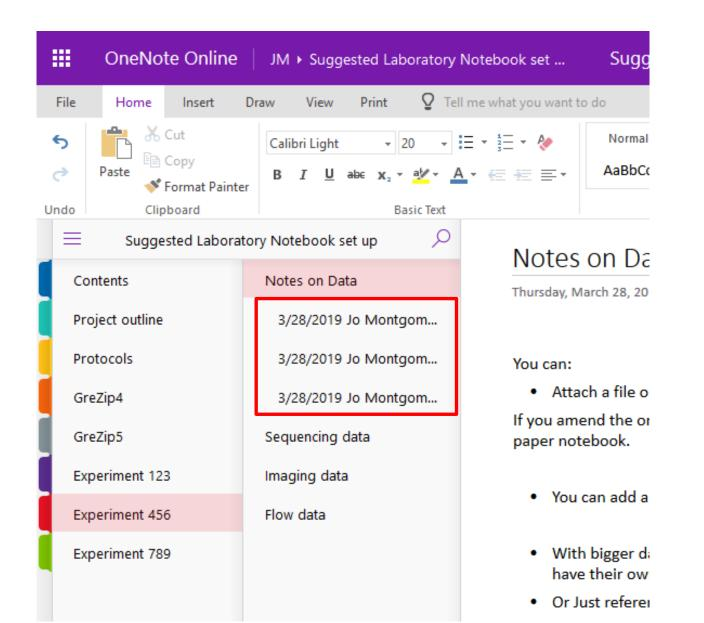


	OneNot	te Online	JM ► Sugges	ted Laboratory	Notebook set .	Sugge	ested Labora	tory Note	book s
File	Home	Insert	Draw View	Print O Te	ll me what you wa	ant to do	Open in OneNot	te Give Feed	back to Micro
5 c	Paste	Cut Copy Format Painter	Calibri Light B I U at		┋╴┋═╺ へॡॾॾ	Normal	Heading 1 AaBbCc	Heading 2 AaBbCc	Heading 3 AaBbCc
Undo	Clip	board		Basic Text				Styles	
=	Sugge	sted Laborat	ory Notebook set	tup 🔎	Sea	uencing	data		
Cont	tents		Notes on Data			th 2019 08:56	aata		
Proj	ect outline		Sequencing da						
Prot	ocols		Imaging data	Copy			aster list of	fsequen	cing exp
Grez	Zip4		Flow data	🗙 🛛 Delete Pag	e	re too big to e	mbed.		
Grež	Zip5			Move/Cop	-	link to sequen	cing LIMS		
Expe	eriment 123	3		 ⊕ New Page → Make Subp 		n link to Sierra (it is stored.	although the pe	rson reading	/accessing v
Expe	eriment 456	5		← Promote S	ubpage				
				🔞 Show Versi		<u>link</u> Dr include refere	ence to it eg		
Expe	eriment 789	9		🛞 Copy Link	to this Page	https://www.bi	oinformatics.ba	braham.ac.u	k/sierra/sier
				Open in ne	ew tab	y also wish to t	ake screen shot	s of sequenc	ing QC etc, l
					It may	also be useful t	o include a few s	snips/screen	shots to aid



Versions









Versions

←	→ 		OneNote for Windows 10	Jo Montgomery — 🗆 🗙
Home	Insert Draw View	Help	Class Notebook	🌀 🕞 ♀ 🗘 🖻 Share 🖉 …
9	Calibri Light	20	$\mathbf{B} I \underline{\cup} \underline{\measuredangle} \underline{\land} \checkmark A_{\diamond} \lor \Xi \Xi \overline{\Xi} \overline{\Xi} \overline{\checkmark} \checkmark$	
IIV .	JM notebook1 🗸		↓ 10X Single cell RNA Seq	Page Versions ×
Q	Protocols	RNA Seq	Tuesday, March 26, 2019 3:48 PM	10X Single cell RNA Seq
6	Experiment 42	test	Delete Page	
0	Contents	DNA met	🗐 Rename Page	12/09/2019 14:55 Jo Montgomery Current
	Bioinformatics	∽ Page X	Cut	27/03/2019 08:52 Jo Montgomery
	Experiment 1	10X Sin	Paste	26/03/2019 15:48 Jo Montgomery
	Test section	Add files	→ Move/Copy	
		ChIP Seq	Collapse Subpages	
		Page B	- Promote Subpage	
			→ Make Subpage	
			Copy Link to Page	Make Current Page
			E Set as Default Template	
			A Pin Page to Start	
			Aark as Unread	
			Page Versions	
			Translate Page	
	+ Add section	+ Add pa	New Page Below	
				Bah





Exercise 6

Share your notebook with someone in the room

https://tinyurl.com/test-lab-book



Suggestions for use as a Laboratory Notebook



OneNote Online	JM + Suggested Laboratory	Notebook set Su	iggested Laboratory	Noteboo			Q	🎝 Share
File Home Insert	Draw View Print 🛛 Tell	me what you want to do	Open in OneNote	Give Feedback to Microsoft				Saved
5		Norr →			ading 4 ABbCc Tag	ABC Spelling	Uictate	Meeting Details
ndo Clipboard	Basic Text			Styles	Tags	Spelling	Dictation	Meetings
Suggested Laborat	tory Notebook set up 🛛 🔎	Sequencir	a data					
Protocols	Notes on Data	20 March 2019 08	-					
Experiment 123	Sequencing data	20 Watch 2015 00						
Experiment 456 Experiment 789	Imaging data Flow data	 <u>Link</u> Or include r action=view It may also be use 	eference to it <u>eg <u>https://</u> lane&lane_id=1970</u>	reading/accessing would www.bioinformatics.babr s/screen shots to aid expla Examp	aham.ac.uk/sierra	/sierra.pl?		tebook
		President (137,year)	the second secon	<u>https://</u>	<u>ˈtinyurl.c</u>	com/	temp	<u>plate-lab-</u>
+ Section	+ Page							la





Exercise 7

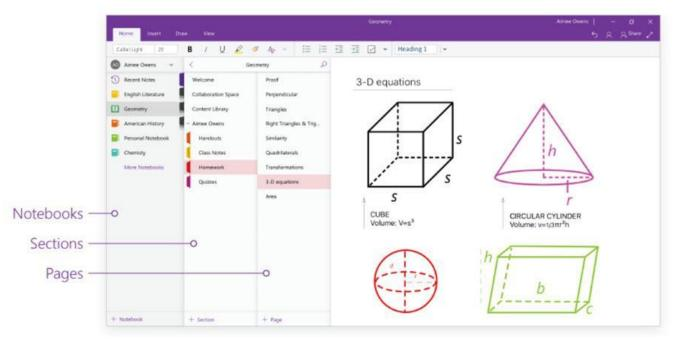
Set up an outline for a laboratory notebook to suit your experiments





The future: Windows 10 and Office 2019

- Microsoft is 'sunsetting' OneNote2016
- OneNote for Windows10 looks more like the mac or online version





OneNote for Windows 10



Home Insert Draw View Class Notebook	G ♀ ූ ි Share 🖉 …
	-O A 17 Prime K
\heartsuit \heartsuit \square Calibri Light 20 B I U \checkmark \triangle \checkmark \land	
C Jo @ BABRAHAM D	
Quick Notes Untitled page	
+ Section + Page	





Further help

